




• • • agent of innovation • • •



Pegasus - A system to run, manage and debug complex workflows on top of Condor

Karan Vahi (vahi@isi.edu)

Collaborative Computing Group USC Information Sciences Institute





agent of innovation • •



Scientific Workflows

Capture individual data transformation and analysis steps

- Large monolithic applications broken down to smaller jobs
 - Smaller jobs can be independent or connected by some control flow/ data flow dependencies
 - Usually expressed as a Directed Acyclic Graph of tasks





aaent of innovation • •



Why Scientific Workflows?

- Workflows can be portable across platforms and scalable
- Workflows are easy to reuse, support reproducibility
- Can be shared with others

 \diamond Gives a leg-up to new staff, GRAs, PostDocs, etc

- Workflow Management Systems (WMS) can help recover from failures and optimize overall application performance
- WMS can capture provenance and performance information
- WMS can provide debugging and monitoring tools





agent of innovation . .



Pegasus Workflow Management System

Takes in a workflow description and can map and execute it on wide variety of environments

♦Local desktop

♦Local Condor Pool

♦Local Campus Cluster

∻Grid

♦ Commercial or Academic Clouds





aaent of innovation • •



Pegasus Workflow Management System

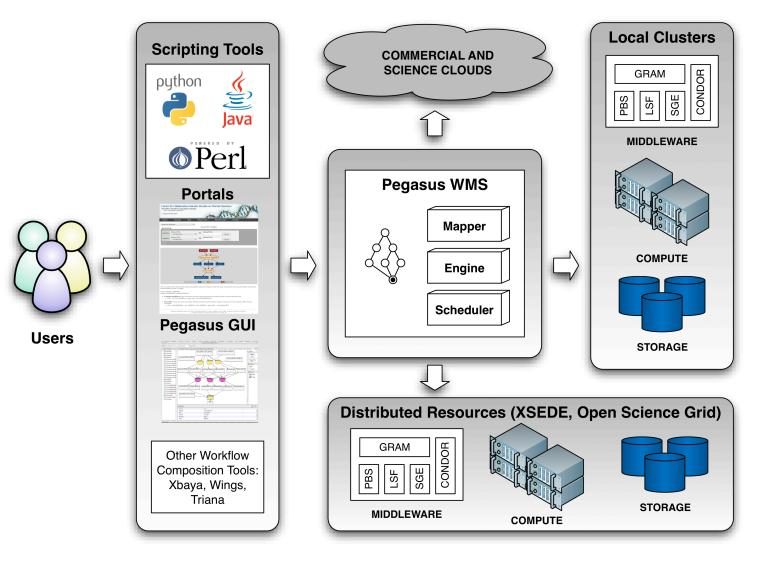
- Developed since 2001
- A collaboration between USC and the Condor Team at UW Madison (includes DAGMan)
- Used by a number of applications in a variety of domains
- Provides reliability—can retry computations from the point of failure
- Provides scalability—can handle large data and many computations (kbytes-TB of data, 1-10⁶ tasks)
- Automatically captures provenance information
- Provides workflow monitoring and debugging tools to allow users to debug large workflows







Pegasus WMS







agent of innovation .



Abstract Workflow (DAX)

Pegasus workflow description—DAX
 workflow "high-level language"
 devoid of resource descriptions
 devoid of data locations
 refers to codes as logical transformations
 refers to data as logical files

You can use Java, Perl, Python APIs to generate DAXes

DAX: <u>http://pegasus.isi.edu/wms/docs/4.0/creating_workflows.php#abstract_workflows</u>







Understanding DAX

```
<?xml version="1.0" encoding="UTF-8"?>
```

<!-- Section 1: Files - Acts as a Replica Catalog (can be empty) \rightarrow

```
<file name="f.a">
<pfn url="file:///scratch/tutorial/inputdata/diamond/f.a" site="local"/>
</file>
```

<!-- Section 2: Executables - Acts as a Transformaton Catalog (can be empty) \rightarrow

<executable namespace="pegasus" name="preprocess" version="4.0" installed="true" arch="x86" os="linux">

<pfn url="file:///opt/pegasus/default/bin/keg" site="local"/>
</executable>

•••

<!-- Section 4: Job's, DAX's or Dag's - Defines a JOB or DAX or DAG (Atleast 1 required) -->

```
<job id="j1" namespace="pegasus" name="preprocess" version="4.0">
<argument>-a preprocess -T 60 -i <file name="f.a"/> -o <file name="f.b1"
/> <file name="f.b2"/></argument>
<uses name="f.a" link="input" transfer="true" register="true"/>
<uses name="f.b1" link="output" transfer="false" register="false"/>
<uses name="f.b2" link="output" transfer="false" register="false"/>
<uses name="f.b2" link="output" transfer="false" register="false"/>
</job>
```

. . . .

<!-- Section 5: Dependencies - Parent Child relationships (can be empty) -->

```
<child ref="j4">
<parent ref="j2"/>
<parent ref="j3"/>
</child></adag>
(excerpted for display) x
```





agent of innovation = =



Basic Workflow Mapping

- Select where to run the computations
 - Change task nodes into nodes with executable descriptions
 - Execution location
 - Environment variables initializes
 - Appropriate command-line parameters set
- Select which data to access
 - \diamond Add stage-in nodes to move data to computations
 - Add stage-out nodes to transfer data out of remote sites to storage
 - Add data transfer nodes between computation nodes that execute on different resources







Basic Workflow Mapping

- Add nodes that register the newly-created data products
- Add nodes to create an execution directory on a remote site
- Write out the workflow in a form understandable by a workflow engine

♦ Include provenance capture steps

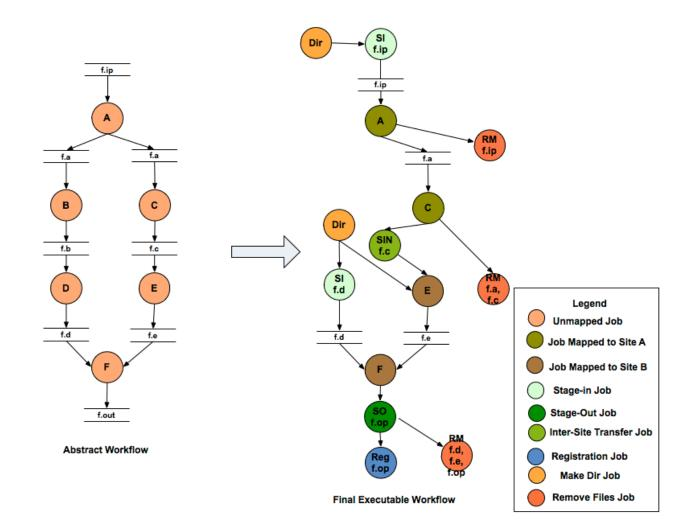




• • • agent of innovation • • •



Comparison of abstract and executable workflows







agent of innovation • •



Why mapping?

- Many workflow systems support only executable workflow composition
- Abstraction provides
 - ease of use (do not need to worry about low-level execution details)
 - ♦ portability (can use the same workflow description to run on a number of resources and/or across them)
 - \diamond gives opportunities for optimization and fault tolerance
 - automatically restructure the workflow
 - automatically provide fault recovery (retry, choose different resource)





Discovery during the Mapping Process

- Data
 - ♦ Pegasus looks up a Replica Catalog to discover
 - input locations and track output locations.
- Executables
 - ♦ Pegasus looks up a Transformation catalog to discover
 - Where are the executables installed ?
 - Do binaries exist somewhere that can be staged to remote grid sites?

Site Layout

- \diamond Pegasus looks up a Site Catalog to discover
 - What does the execution environment look like?
 - Which servers to use for staging of data
 - · What remote job submission interface to use





agent of innovation • •



Simple Steps to Run Pegasus

- 1. Specify your computation in terms of DAX
 - ♦ Write a simple DAX generator
 - ♦ Java, Python and Perl based API provided with Pegasus
- 2. Set up your catalogs
 - Use *pegasus-sc-client* to generate site catalog and transformation catalog for your environment
 - Record the locations of your input files in a replica client using *pegasus-rc-client*
- 3. Plan and Submit your workflow
 - Use *pegasus-plan* to generate your executable workflow that is mapped onto the target resources and submits it for execution
- 4. Monitor and Analyze your workflow
 - Use *pegasus-status* | *pegasus-analyzer* to monitor the execution of your workflowMonitor and Analyze your workflow
- 5. Mine your workflow for statistics
 - ♦ Use pegasus-statistics

14

Hands on VM Tutorial: <u>http://pegasus.isi.edu/wms/docs/4.0/tutorial_vm.php</u>





agent of innovation .



Workflow Monitoring - Stampede

- Enhanced Monitoring framework with DB backend

 - \diamond Python API to query the framework
 - \diamond Stores workflow structure, and runtime stats for each task.
- Tools for querying the Monitoring framework
 - ♦ pegasus-status
 - Status of the workflow
 - \diamond pegasus-statistics
 - Detailed statistics about your workflow
 - \diamond pegasus-plots
 - Visualization of your workflow execution





agent of innovation = =

Pegasus

Workflow Debugging Through Pegasus

- After a workflow has completed, we can run pegasusanalyzer to analyze the workflow and provide a summary of the run
- pegasus-analyzer's output contains
 - \diamond a brief summary section
 - showing how many jobs have succeeded
 - and how many have failed.
 - \diamond For each failed job
 - showing its last known state
 - exitcode
 - working directory
 - the location of its submit, output, and error files.
 - any stdout and stderr from the job.





agent of innovation = =



Workflow and Task Notifications

Support for adding Notification to Workflow and Tasks

♦ Event based callouts

- On Start, On End, On Failure, On Success
- \diamond Provided with email and jabber notification scripts

 \diamond Can run any user provided script as notification.

 \diamond Defined in the DAX.





agent of innovation • •



Workflow Restructuring to improve Application Performance

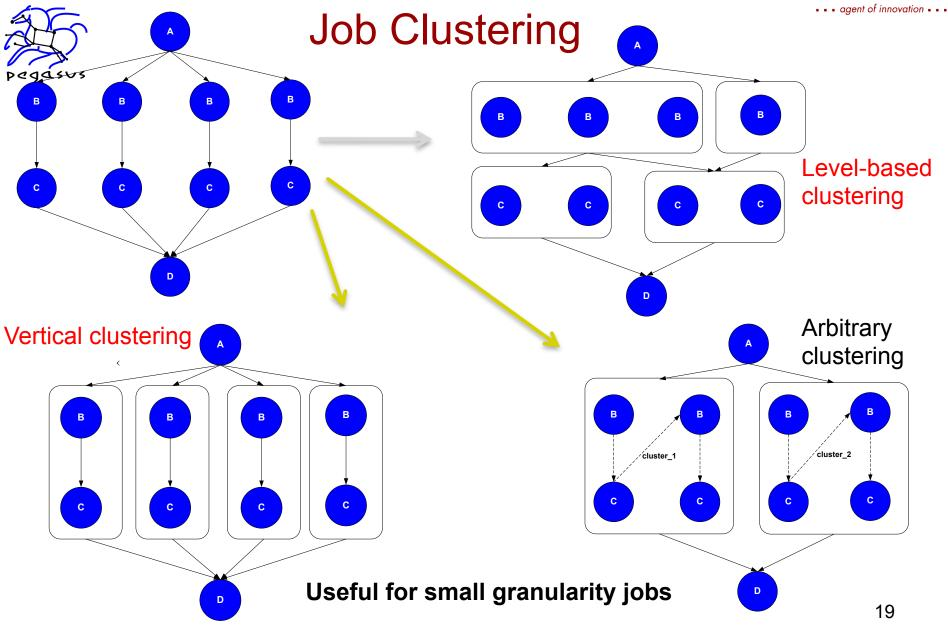
Cluster small running jobs together to achieve better performance

✤Why?

- ♦ Each job has scheduling overhead
- \diamond Need to make this overhead worthwhile
- Ideally users should run a job on the grid that takes at least 10 minutes to execute



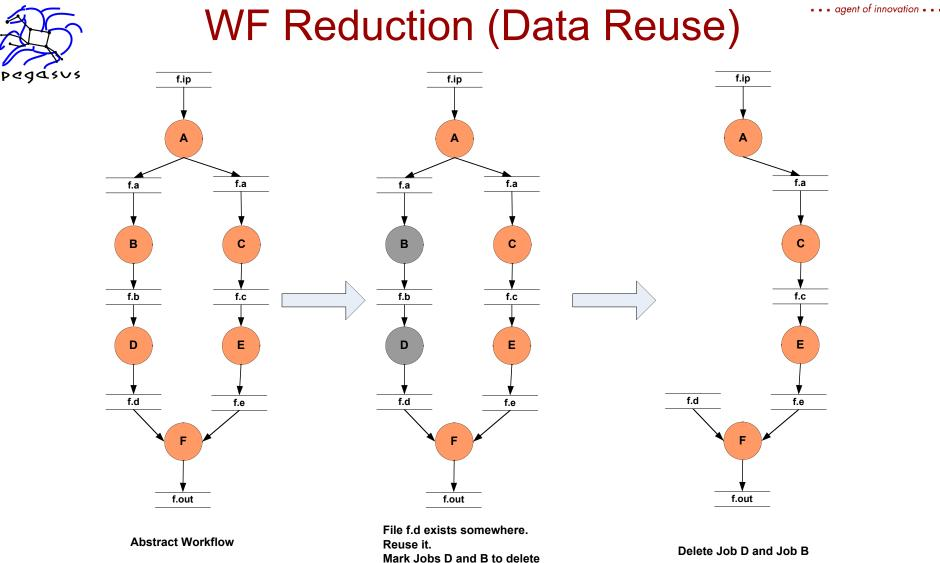








20



How to: Files need to be cataloged in replica catalog at runtime. The registration flags for these files need to be set in the DAX.





agent of innovation



Transfer of Executables

- ✤ Allows the user to dynamically deploy scientific code on remote sites
- ✤ Makes for easier debugging of scientific code
- The executables are transferred as part of the workflow
- Currently, only statically compiled executables can be transferred
- Also we transfer any dependant executables that maybe required. In your workflow, the mDiffFit job is dependant on mDiff and mFitplane executables





Supported Data Staging Configurations

Three General Configurations Supported

- ♦ Shared Filesystem setup
 - Worker nodes and the Head Node have a shared filesystem.

\diamond NonShared Filesystem setup with a staging site

- Worker Nodes don't share a filesystem.
- Data is pulled from an external staging site.

 \diamond Condor IO

- Worker Nodes don't share a filesystem
- Data is pulled from the submit host.

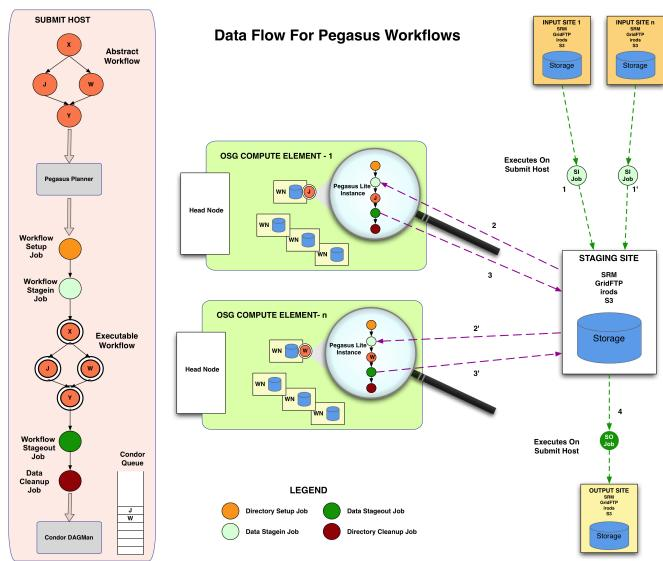




• • • agent of innovation • • •



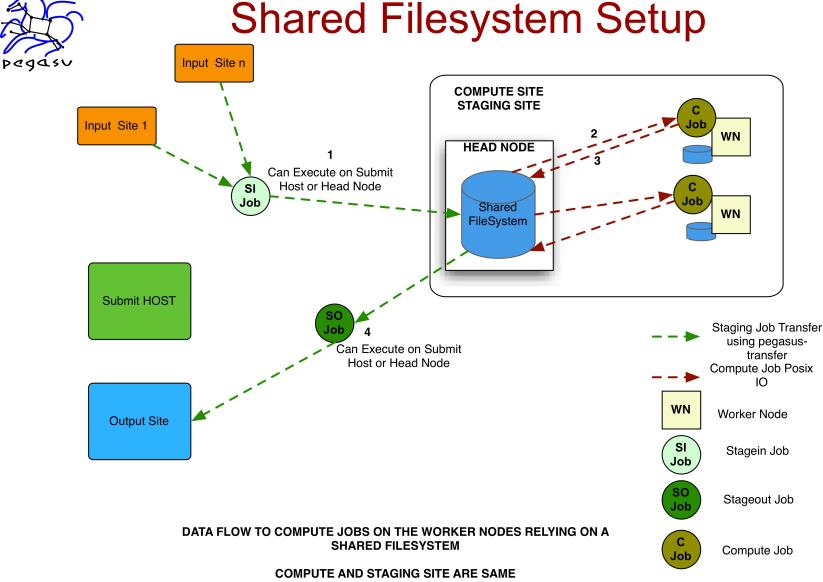
Data Flow For Pegasus Workflows







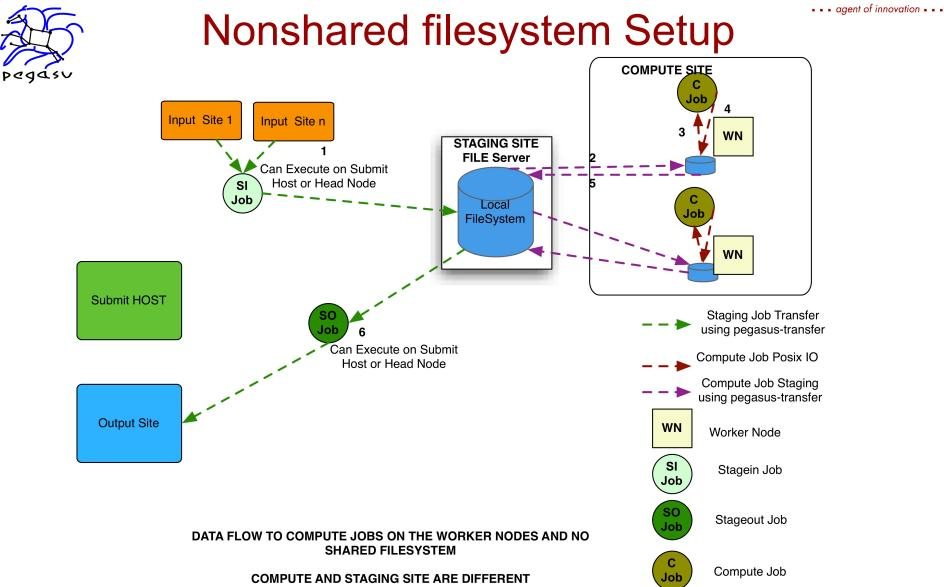
• • • agent of innovation • • •



Tip: Set pegasus.data.configuration = sharedfs





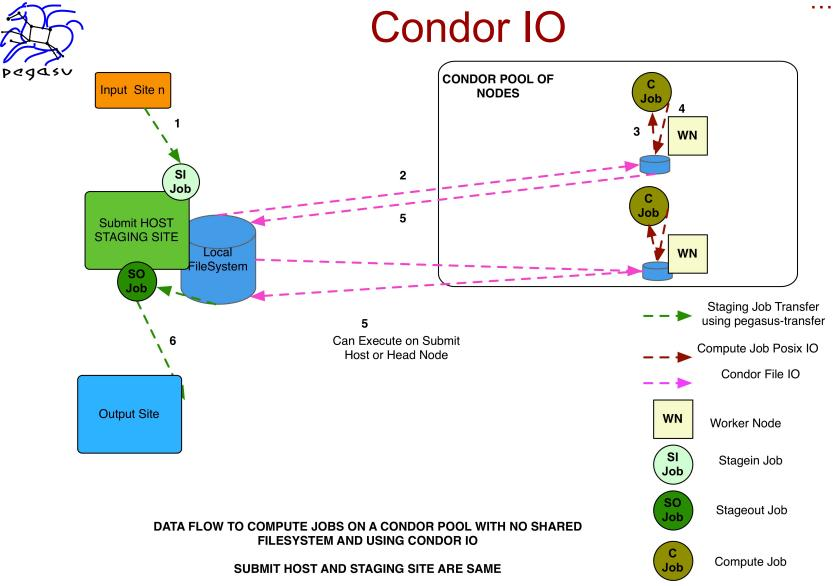


Tip: Set pegasus.data.configuration = nonsharedfs





• • • agent of innovation • • •

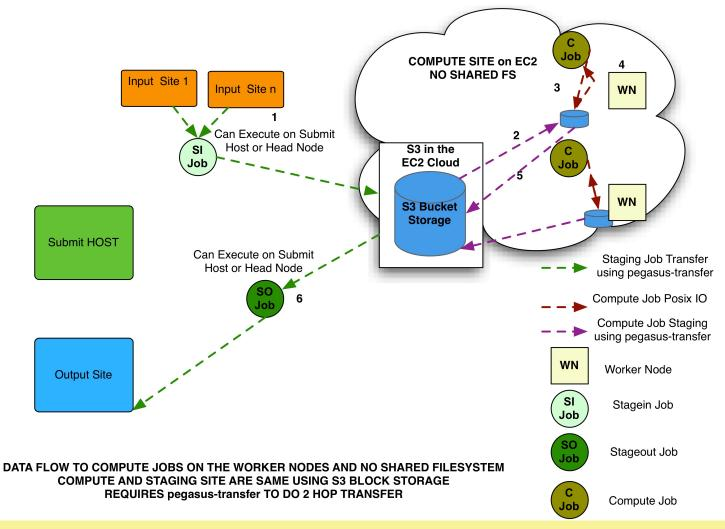


Tip: Set pegasus.data.configuration = condorio





NonShared Filesystem Setup in Cloud with S3 Storage



Tip: Set pegasus.data.configuration = nonsharedfs with S3 as the staging site





agent of innovation • •



Transfer Throttling

 Large Sized Workflows result in large number of transfer jobs being executed at once. Results in
 Grid FTP server overload (connection refused errors etc)
 May result in a high load on the head node if transfers are not configured for being executed as third party transfers

Need to throttle transfers

- Set pegasus.transfer.refiner property
- Allows you to create chained transfer jobs or bundles of transfer jobs
- Looks in your site catalog for pegasus profile
 "stagein.clusters"



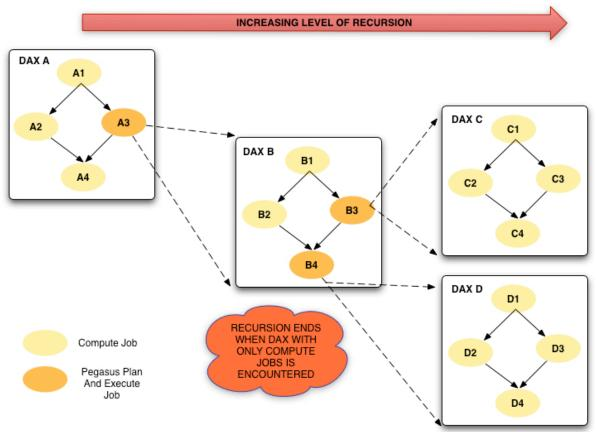


• • • agent of innovation • • •

pegasus

Hierarchal Workflows

RECURSIVE DAX



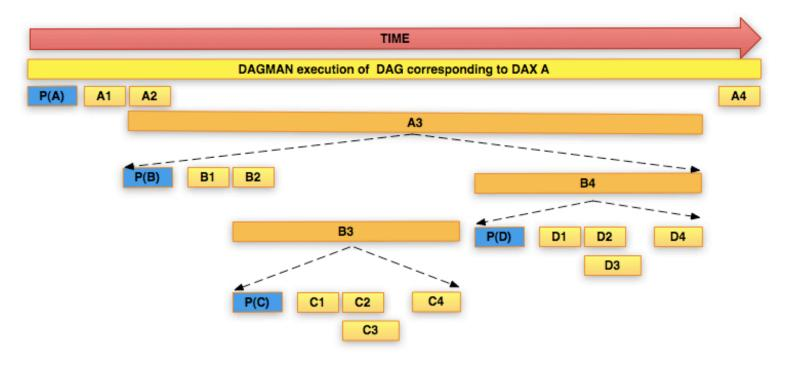




• • • agent of innovation • • •



Hierarchal Workflows RECURSIVE DAX EXECUTION TIMELINE





Pegasus Planning

Compute Job

Pegasus Plan And Execute DAGMAN Job





agent of innovation .

Pegasus

File cleanup

- Problem: Running out of space on shared scratch
 - \diamond In OSG scratch space is limited to 30Gb for all users
- Why does it occur
 - \diamond Workflows bring in huge amounts of data
 - \diamond Data is generated during workflow execution
 - ♦ Users don't worry about cleaning up after they are done
- Solution
 - \diamond Do cleanup after workflows finish
 - Does not work as the scratch may get filled much before during execution
 - \diamond Interleave cleanup automatically during workflow execution.
 - Requires an analysis of the workflow to determine, when a file is no longer required

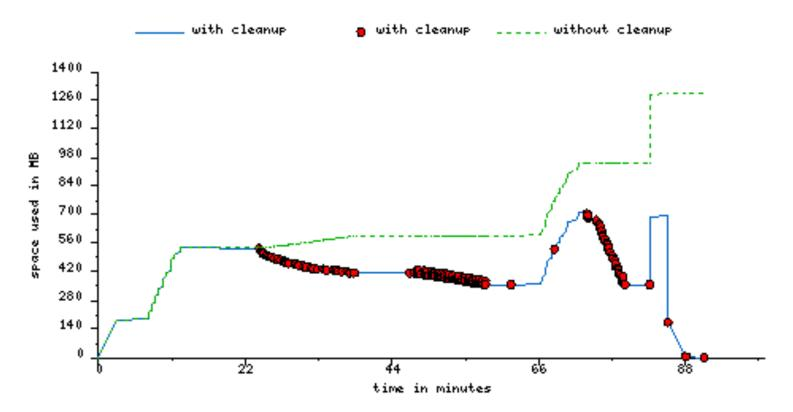




agent of innovation



Storage Improvement for Montage Workflows



Montage 1 degree workflow run with cleanup on OSG-PSU





agent of innovation • •



Summary –

What Does Pegasus provide an Application - I

Portability / Reuse

♦ User created workflows can easily be run in different environments without alteration.

Performance

♦ The Pegasus mapper can reorder, group, and prioritize tasks in order to increase the overall workflow performance.

Scalability

♦ Pegasus can easily scale both the size of the workflow, and the resources that the workflow is distributed over. Pegasus runs workflows ranging from just a few computational tasks up to 1 million.





aaent of innovation • •



Summary –

What Does Pegasus provide an Application - II

Provenance

 provenance data is collected in a database, and the data can be summaries with tools such as pegasus-statistics, pegasusplots, or directly with SQL queries.

Data Management

Pegasus handles replica selection, data transfers and output registrations in data catalogs. These tasks are added to a workflow as auxilliary jobs by the Pegasus planner.

Reliability

♦ Jobs and data transfers are automatically retried in case of failures. Debugging tools such as pegasus-analyzer helps the user to debug the workflow in case of non-recoverable failures.

Error Recovery

 \diamond Retries tasks in case of failures









Some Applications using Pegasus

Astronomy

♦ Montage , Galactic Plane, Periodograms

Bio Informatics

♦ Brain Span, RNA Seq, SIPHT, Epigenomics, Seqware

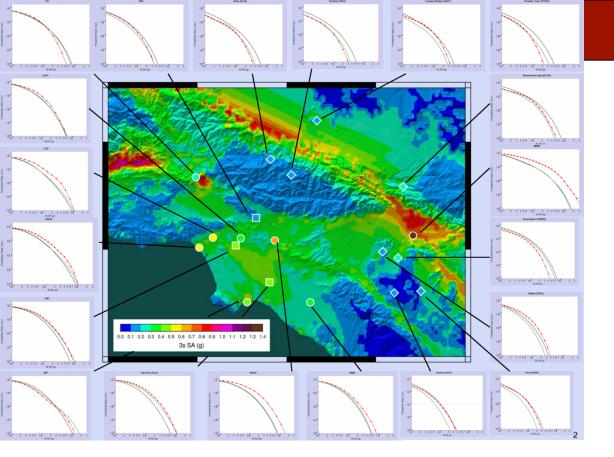
Science Science

 Cybershake, Broadband from Southern California Earthquake Center

Physics

 \diamond LIGO

Complete Listing: http://pegasus.isi.edu/applications



INFORMATION SCIENCES INSTITUTE

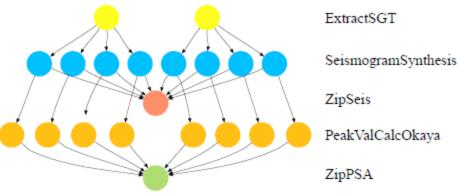
• • • agent of innovation • • •

USC Southern California Earthquake Center

CyberShake Application

Breaks up large simulation data into smaller chunks for parallel processing

Each Curve/workflow •~800,000 jobs •18.3 ± 3.9 hours on 400 processors (December 2008) •90 GB of output •7.5 million data files



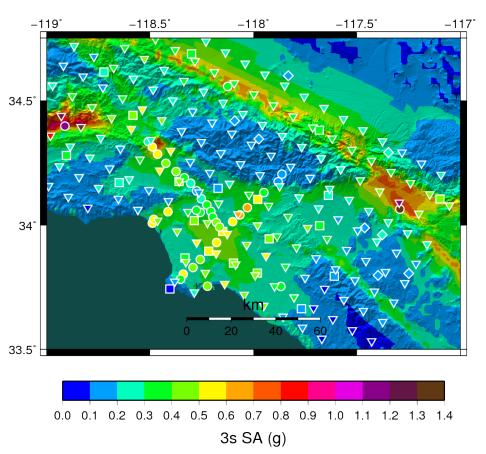




agent of innovation . .



Large Scale Workflows through Pegasus - SCEC Cybershake (2009)



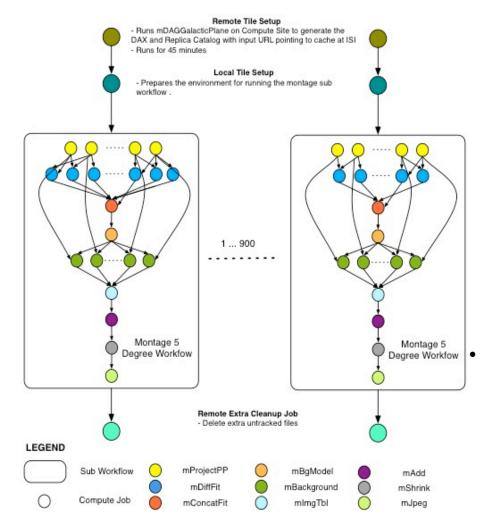
- TACC's Ranger Teragrid
- 223 sites
 - Curve produced every 5.4 hrs
- 1207 wallclock hrs
 - 4,420 cores on average
 - 14,540 peak (23% of Ranger)
- 189 million tasks
 - 43 tasks/sec
 - 3.8 million Condor jobs
 - 289 failures
 - 3952 Ranger queue jobs
- 189 million files
 - 11 TB output, 165 TB temp











- Description
 - Galactic Plane for generating mosiacs from the Spitzer Telescope
 - Used to generate tiles 360 x 40 around the galactic equator
 - A tile 5 x 5 with 1 overlap with neighbors
 - Output datasets to be used in NASA Sky and Google Sky
 - One workflow run for each of 17 bands (wavelengths)
 - Each sub workflow uses **3.5TB** of input imagery (1.6 million files)
 - Each workflow consumes 30K CPU hours and produces 900 tiles in FITS format

Proposed Runs on Xsede and OSG

- Run workflows corresponding to each of the 17 bands
- Total Number of Data Files 18 million
- Potential Size of Data Output 86 TB








LIGO Scientific Collaboration

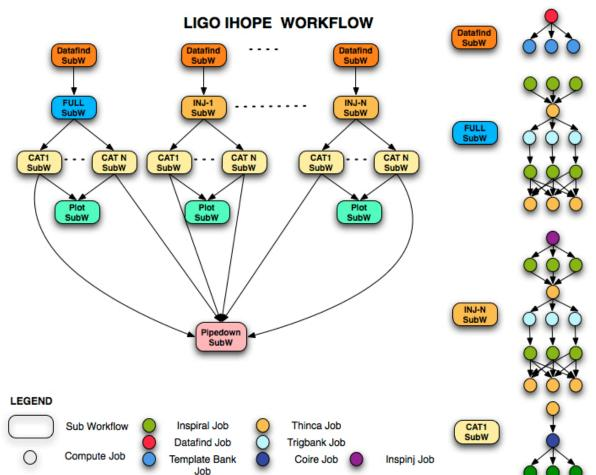
- Continuous gravitational waves are expected to be produced by a variety of celestial objects
- Only a small fraction of potential sources are known
- Need to perform blind searches, scanning the regions of the sky where we have no a priori information of the presence of a source
 Wide area, wide frequency searches
- Search is performed for potential sources of continuous periodic waves near the Galactic Center and the galactic core
- Search for binary inspirals collapsing into black holes.
- The search is very compute and data intensive











Support for LIGO on LIGO Data Grid LIGO Workflows: 185,000 nodes, 466,000 edges 10 TB of input data, 1 TB of output data.



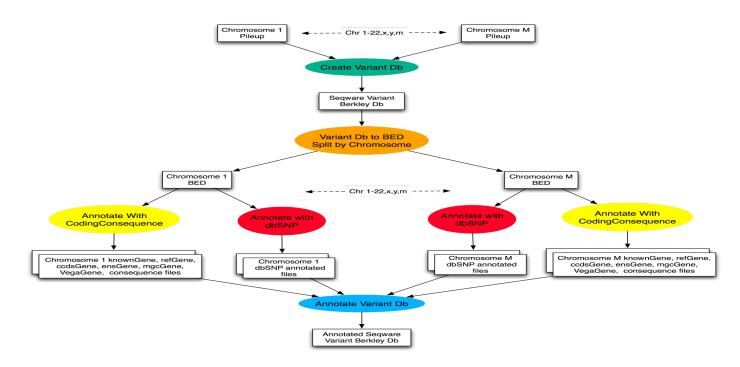


• • • agent of innovation • • •



THE CANCER GENOME ATLAS Seqware

- Computed over 800 sequences using SeqWare framework
- Built on Pegasus WMS.
- Provided as a VM technology



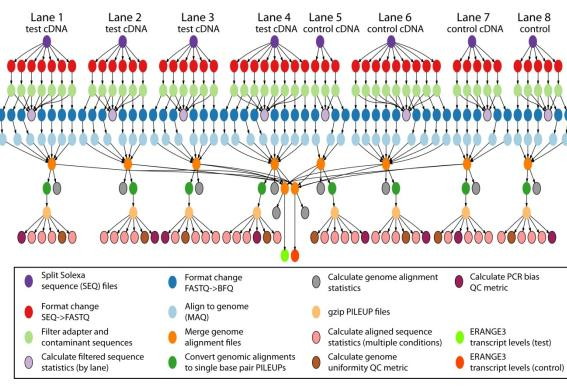






Epigenomic Workflows

Mapping the epigenetic state of human cells on a genome-wide scale



- split sequence files into multiple parts to be processed in parallel
- convert sequence files to the appropriate file format
- filter out noisy and contaminating sequences
- map sequences to their genomic locations
- merge output from individual mapping steps into a single global

map

• use sequence maps to calculate the sequence density at each position in the genome

~7 hours on 8 procs, 6GB of data footprint

Ben Berman and others at USC





agent of innovation = =



Relevant Links

- Pegasus WMS: http://pegasus.isi.edu/wms
- ✤ Tutorial and VM : http://pegasus.isi.edu/wms/docs/4.0/tutorial_vm.php
- Ask not what you can do for Pegasus, but what Pegasus can do for you : pegasus@isi.edu
- ***** Support Lists

♦ pegasus-users@isi.edu , pegasus-support@isi.edu

Acknowledgements

Pegasus Team, Condor Team, all the Scientists that use Pegasus, Funding Agencies NSF, NIH..